Draw Pictograms (1-1)

Draw Pictograms (1-1)

7a. Maisy was drawing a pictogram to show the favourite colours in Year 2.

7b. Jordan was drawing a pictogram to show the favourite pets in Year 2.

| Class 2a | | Class 2b | |
|----------|----------|----------|-------|
| Blue | M IIII | Red | IN II |
| Green | וו או או | Blue | IN I |
| Red | LM . | Yellow | M III |

| Class 2a | | Class 2b | |
|----------|---------|----------|------------|
| Dog | M M III | Cat | וו איז איז |
| Cat | m m m | Bird | MI III |
| Bird | MI I | Snake | IIII |

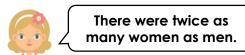
Use Maisy's information to draw one vertical pictogram to show both sets of information.

Use Jordan's information to draw one vertical pictogram to show both sets of information.





8a. A class collected information about visitors to their school.



8b. A class collected information about creatures they saw on the way to school.



There were half as many cats as birds.

I saw 7 slugs and the same number of cats.

I saw 31 creatures



PS

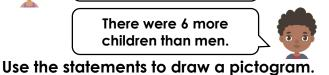


I saw 36 visitors altogether.

I saw 2 dogs and 14

women.

There were 6 more children than men.



altogether. There were 4 fewer

squirrels than slugs.



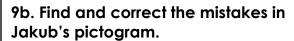
Use the statements to draw a pictogram.



9a. Find and correct the mistakes in Mandip's pictogram.

| Fiction | •••••• |
|-------------|---------|
| Non-fiction | ••••••• |
| Poetry | •••••• |

= 1 person



| Swimming | •••••• |
|----------|--------|
| Running | •••••• |
| Cycling | ••••• |

| = | 1 | person |
|---|---|--------|
|---|---|--------|

| Running | M M M |
|----------|--------|
| Cycling | LM I |
| Swimming | INN II |

| Cycling | M M I |
|----------|----------|
| Skipping | W W |
| Swimming | INI IIII |

I WI WI **Poetry** III LM Comic

Non-fiction | N N | M M M **Poetry** IIII IM **Fiction**

Explain what Jakub did wrong.



Explain what Mandip did wrong.





Fiction

classroomsecrets.co.uk